Weekly Nanos Party Power Index Tracking

Nanos Weekly Tracking, ending January 2, 2015 (released January 7, 2015)





Ideas powered by world-class data

Weekly Nanos Party Power Index

Liberals 56 points, Conservatives 51 points, NDP 49 points on Nanos Party Power Index (Released 01/07/2015)

The first wave of weekly tracking in the Nanos Party Power Index pegged the federal Liberals at 56 points out of 100 followed by the Conservatives at 51 points, the NDP at 49 points, the Green Party at 31 points and the BQ at 25 points (QC only).

The Nanos Party Power Index methodology is comprised of a basket of political goods that includes ballot preferences, accessible voters, preferred PM views and evaluations of the leaders. It is modeled similar to a standard confidence index.

For the second week in succession the NDP have hit a 12 month high on their level of accessible voter tracking. Asked which parties they would consider or not consider voting for through a series of independent questions, 55 per cent of Canadians would consider voting for the Liberals, 47 per cent would consider voting NDP, 42 percent would consider voting for the Conservatives and 27 per cent would consider voting for the Green Party.

Asked which federal party leader they would prefer as prime minister, Harper realised a three point lead over Trudeau. Thirty three per cent of Canadians preferred Harper as PM followed by 30 per cent who preferred Trudeau, 18 per cent Mulcair, four per cent May and 13 per cent were unsure.

www.nanosresearch.com

Party Power Index () NANOS

The Nanos Party Power Index Tracking for Canada is based on a composite of the	Data Summary								
following public opinion measures: the national ballot, which party individuals would consider voting for, the top two choices for Prime Minister, and whether each party leader has good leadership qualities.		This Week	Last Week		3 Months Ago	1 Year Ago (Jan 2014)	12 Month High	12 Month Low	12 Month Average
	Canada Party Power Index								
	Liberal	55.9	56.1	56.9	60.5	56.2	60.7	54.5	56.7
Contact: Nik Nanos Ottawa: (613) 234-4666 x 237 Washington DC: (202) 697-9924 nnanos@nanosresearch.com	Conservative	51.2	51.5	52.3	50.4	49.7	53.5	48.4	50.8
	NDP	49.1	48.2	49.7	49.6	49.3	52.2	47.4	49.3
	Green	31.1	30.3	31.5	31.9	32.5	35.2	30.2	32.3
	Bloc	24.9	22.9	26.9	25.6	25.6	29.0	22.9	26.6
	Party Consider								
	Liberal	54.6%	54.5%	56.5%	58.8%	50.3%	59.7%	47.2%	53.3%
	NDP	47.1%	46.9%	44.5%	45.6%	40.1%	47.1%	37.9%	42.9%
	Conservative	42.4%	42.1%	43.0%	40.6%	38.2%	44.1%	36.1%	40.1%
	Bloc	27.8%	26.5%	31.0%	29.7%	35.0%	35.6%	22.4%	30.7%
	Green	27.2%	26.6%	26.2%	28.2%	26.5%	33.1%	22.7%	27.3%
	Preferred Prime Minister								
	Harper	33.0%	33.1%	31.9%	28.3%	26.9%	33.4%	25.2%	29.3%
	Trudeau	30.4%	31.5%	30.4%	35.8%	28.5%	35.8%	26.3%	30.4%
	Mulcair	18.2%	17.6%	19.6%	17.8%	19.1%	20.5%	13.7%	18.2%
	Мау	4.3%	4.2%	3.6%	3.6%	4.6%	6.7%	3.0%	4.9%
	Beaulieu	1.3%	1.0%	0.6%	0.7%	1.5%	2.8%	0.5%	1.4%
	Unsure	12.9%	12.7%	13.9%	13.8%	19.4%	19.4%	11.7%	15.4%

About the Index

Weekly Nanos Party Power Index

Since voters are not actually able to make a choice between elections, it is interesting to think about party strength and support more broadly. The Nanos Party Power Index fills this need by incorporating more information than just current vote preference.

The Nanos Party Power Index is a weekly composite measurement of federal party brands based on four questions about the federal parties and their leadership. The questions include:

- a ballot question that captures the 1st and 2nd vote preferences;
- a measure of whether the respondent would consider voting for the party;
- the 1st and 2nd preferences for Prime Minister of the current federal leaders; and,
- whether the respondent believes each current leader has the quality to be a good leader.

The views of 1,000 respondents are compiled into a diffusion brand index for each party that goes from 0 to 100, where 0 means that the party has no brand strength and 100 means it has maximum brand strength. A score above 50 is an indication of brand strength for the party and its leader at this time.

The important factors in this weekly tracking include the direction of the brand strength or weakness and also the brand strength of one federal party relative to another.

) NANOS

65

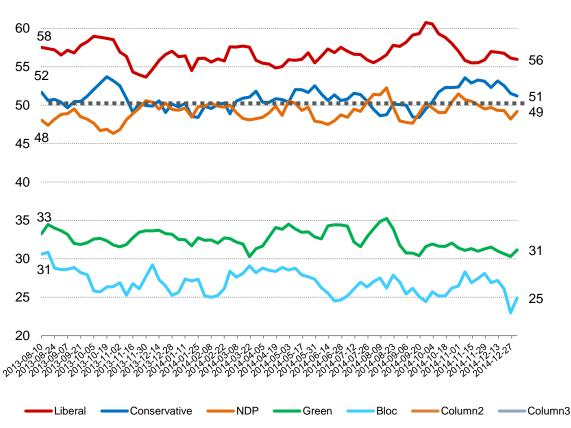
The Nanos Party Power Index Tracking for Canada is based on a composite of the following public opinion measures: the national ballot, which party individuals would consider voting for, the top two choices for Prime Minister, and whether each party leader has good leadership qualities.

Contact: Nik Nanos

Ottawa: (613) 234-4666 x 237 Washington DC: (202) 697-9924 nnanos@nanosresearch.com



Canada Weekly Index Tracking Scores (Four week rolling average ending January 2nd, 2015, n=1,000)



NANOS

Party Power Index Tracking by Region

Nanos Weekly Tracking





Expert Counsel to CEOs and thought leaders

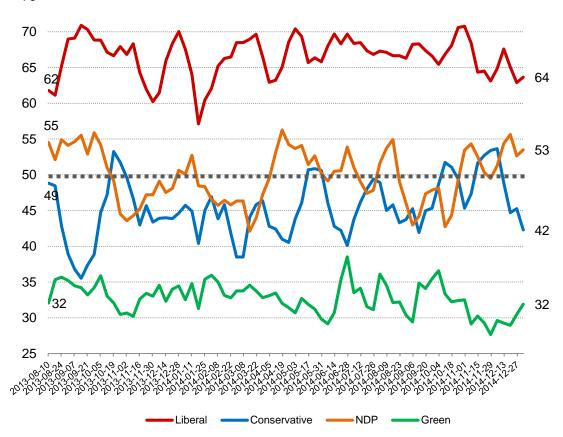
75

The Nanos Party Power Index Tracking for the Atlantic is based on a composite of the following public opinion measures: the national ballot, which party individuals would consider voting for, the top two choices for Prime Minister, and whether each party leader has good leadership qualities. There are wider margins of accuracy for regional subsamples.

Contact: Nik Nanos

Ottawa: (613) 234-4666 x 237 Washington DC: (202) 697-9924 nnanos@nanosresearch.com

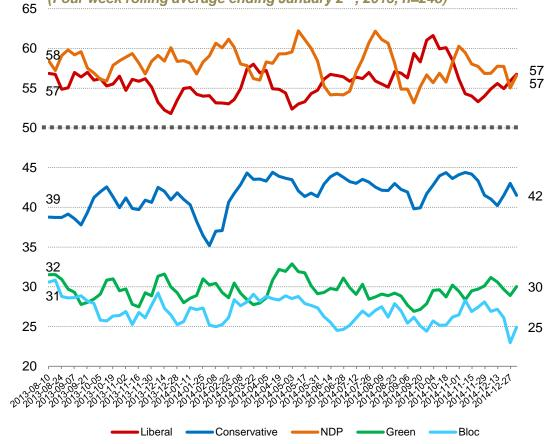
Atlantic Weekly Index Tracking Scores (Four week rolling average ending January 2nd, 2015, n=100)



The Nanos Party Power Index Tracking for Quebec is based on a composite of the following public opinion measures: the national ballot, which party individuals would consider voting for, the top two choices for Prime Minister, and whether each party leader has good leadership qualities. There are wider margins of accuracy for regional subsamples.

Contact: Nik Nanos

Ottawa: (613) 234-4666 x 237 Washington DC: (202) 697-9924 nnanos@nanosresearch.com Quebec Weekly Index Tracking Scores (Four week rolling average ending January 2nd, 2015, n=248)

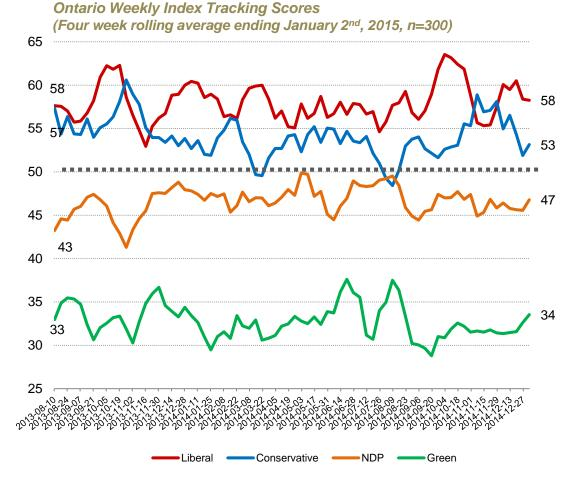


NANOS

The Nanos Party Power Index Tracking for Ontario is based on a composite of the following public opinion measures: the national ballot, which party individuals would consider voting for, the top two choices for Prime Minister, and whether each party leader has good leadership qualities. There are wider margins of accuracy for regional subsamples.

Contact: Nik Nanos

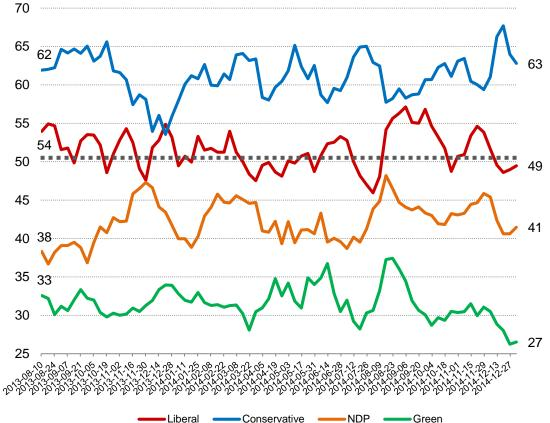
Ottawa: (613) 234-4666 x 237 Washington DC: (202) 697-9924 nnanos@nanosresearch.com



The Nanos Party Power Index Tracking for the Prairies is based on a composite of the following public opinion measures: the national ballot, which party individuals would consider voting for, the top two choices for Prime Minister, and whether each party leader has good leadership qualities. There are wider margins of accuracy for regional subsamples.

Contact: Nik Nanos

Ottawa: (613) 234-4666 x 237 Washington DC: (202) 697-9924 nnanos@nanosresearch.com **Prairies Weekly Index Tracking Scores** (Four week rolling average ending January 2nd, 2015, n=200)

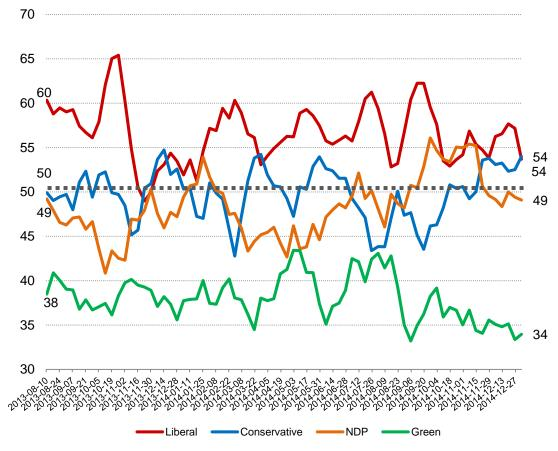


www.nanosresearch.com

The Nanos Party Power Index Tracking for BC is based on a composite of the following public opinion measures: the national ballot, which party individuals would consider voting for, the top two choices for Prime Minister, and whether each party leader has good leadership qualities. There are wider margins of accuracy for regional subsamples.

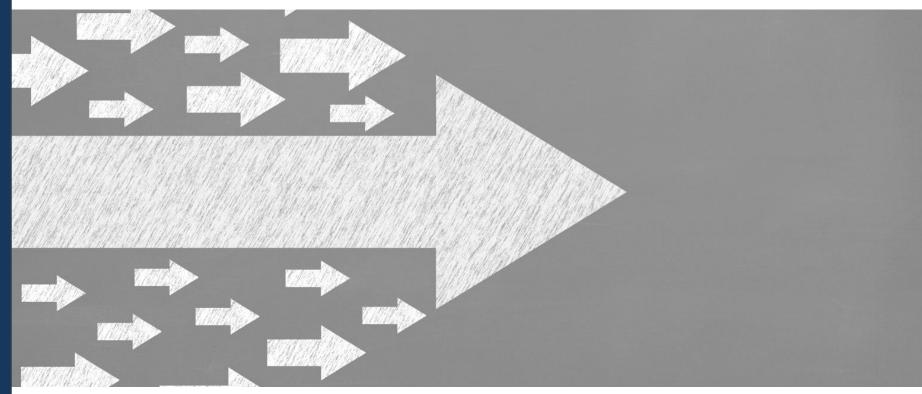
Contact: Nik Nanos

Ottawa: (613) 234-4666 x 237 Washington DC: (202) 697-9924 nnanos@nanosresearch.com British Columbia Weekly Index Tracking Scores (Four week rolling average ending January 2nd, 2015, n=152)



Party Power Index Tracking by Age

Nanos Weekly Tracking



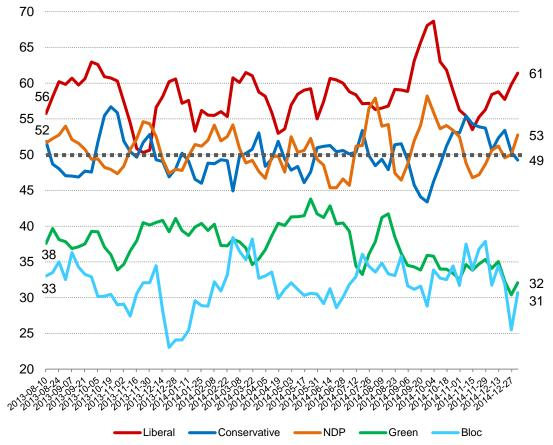


The Nanos Party Power Index Tracking for the 18 to 29 age group is based on a composite of the following public opinion measures: the national ballot, which party individuals would consider voting for, the top two choices for Prime Minister, and whether each party leader has good leadership qualities. There are wider margins of accuracy for age subsamples.

Contact: Nik Nanos

Ottawa: (613) 234-4666 x 237 Washington DC: (202) 697-9924 nnanos@nanosresearch.com





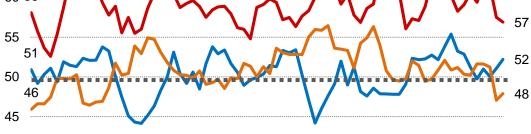
The Nanos Party Power Index Tracking for the 30 to 39 age group is based on a composite of the following public opinion measures: the national ballot, which party individuals would consider voting for, the top two choices for Prime Minister, and whether each party leader has good leadership qualities. There are wider margins of accuracy for age subsamples.

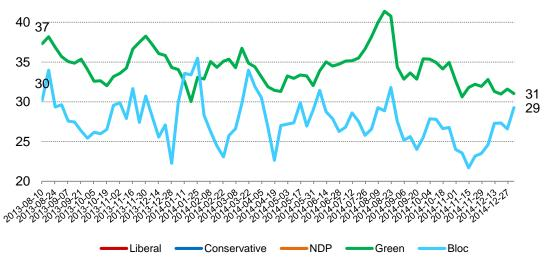
Contact: Nik Nanos

Ottawa: (613) 234-4666 x 237 Washington DC: (202) 697-9924 nnanos@nanosresearch.com



30 to 39 Weekly Index Tracking Scores (Four week rolling average ending January 2nd, 2015, n=169) 65 60 58





The Nanos Party Power Index Tracking for the 40 to 49 age group is based on a composite of the following public opinion measures: the national ballot, which party individuals would consider voting for, the top two choices for PM, and whether each party leader has good leadership qualities. There are wider margins of accuracy for age subsamples.

Contact: Nik Nanos

Ottawa: (613) 234-4666 x 237 Washington DC: (202) 697-9924 nnanos@nanosresearch.com

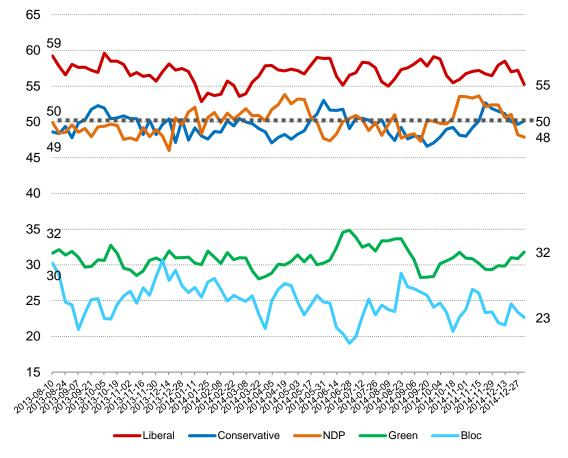


40 to 49 Weekly Index Tracking Scores (Four week rolling average ending January 2nd, 2015, n=208) 65 60 60 58 55 52 51 50 49 45 43 40 35 30 30 25 21 20 Green Bloc Liberal

The Nanos Party Power Index Tracking for the 50 to 59 age group is based on a composite of the following public opinion measures: the national ballot, which party individuals would consider voting for, the top two choices for Prime Minister, and whether each party leader has good leadership qualities. There are wider margins of accuracy for age subsamples.

Contact: Nik Nanos

Ottawa: (613) 234-4666 x 237 Washington DC: (202) 697-9924 nnanos@nanosresearch.com 50 to 59 Weekly Index Tracking Scores (Four week rolling average ending January 2nd, 2015, n=178)

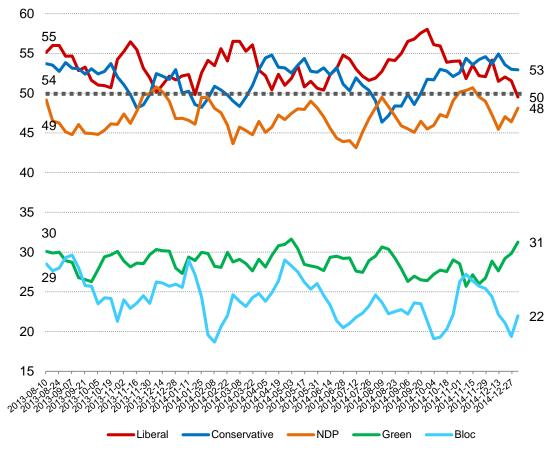


) NANOS

The Nanos Party Power Index Tracking for the 60 plus age group is based on a composite of the following public opinion measures: the national ballot, which party individuals would consider voting for, the top two choices for Prime Minister, and whether each party leader has good leadership qualities. There are wider margins of accuracy for age subsamples.

Contact: Nik Nanos

Ottawa: (613) 234-4666 x 237 Washington DC: (202) 697-9924 nnanos@nanosresearch.com 60 plus Weekly Index Tracking Scores (Four week rolling average ending January 2nd, 2015, n=239)



Party Power Index Tracking by Gender

Nanos Weekly Tracking






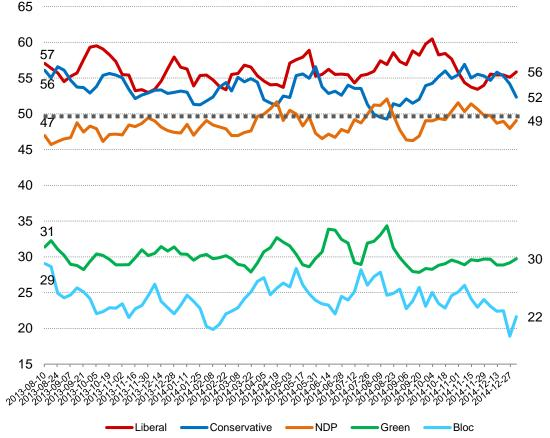
The Nanos Party Power Index Tracking for males is based on a composite of the following public opinion measures: the national ballot, which party individuals would consider voting for, the top two choices for Prime Minister, and whether each party leader has good leadership qualities. There are wider margins of accuracy for gender subsamples.

Contact: Nik Nanos

Ottawa: (613) 234-4666 x 237 Washington DC: (202) 697-9924 nnanos@nanosresearch.com



Male Weekly Index Tracking Scores (Four week rolling average ending January 2nd, 2015, n=493)



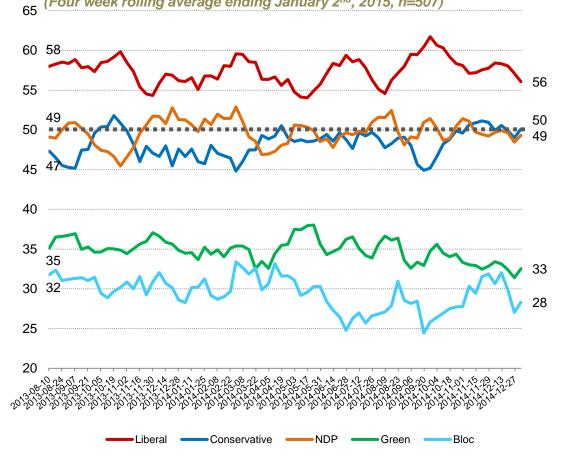
NANOS

The Nanos Party Power Index Tracking for females is based on a composite of the following public opinion measures: the national ballot, which party individuals would consider voting for, the top two choices for Prime Minister, and whether each party leader has good leadership qualities. There are wider margins of accuracy for gender subsamples.

Contact: Nik Nanos

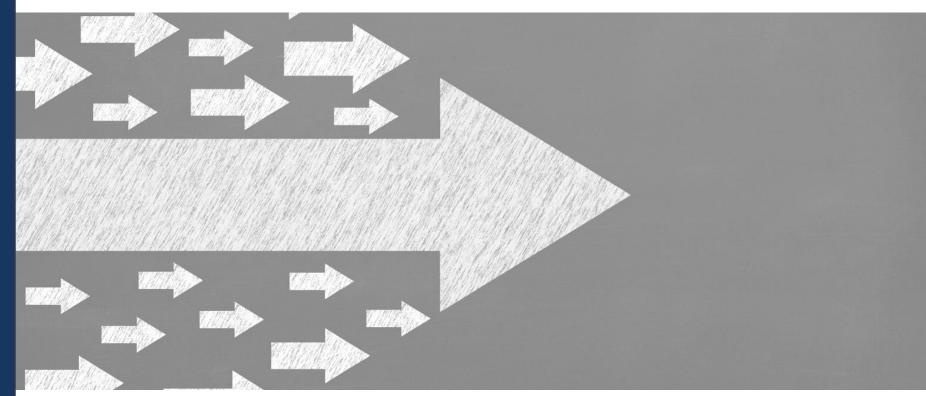
Ottawa: (613) 234-4666 x 237 Washington DC: (202) 697-9924 nnanos@nanosresearch.com

Female Weekly Index Tracking Scores (Four week rolling average ending January 2nd, 2015, n=507)



National Political Tracking Numbers

Nanos Weekly Tracking





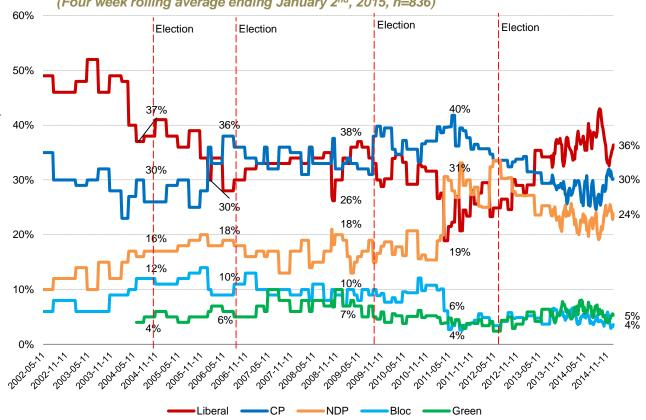
A proven track record of accuracy

National Ballot

Question: For those parties you would consider voting for federally, could you please rank your top two current local preferences?

Contact: Nik Nanos

Ottawa: (613) 234-4666 x 237 Washington DC: (202) 697-9924 nnanos@nanosresearch.com



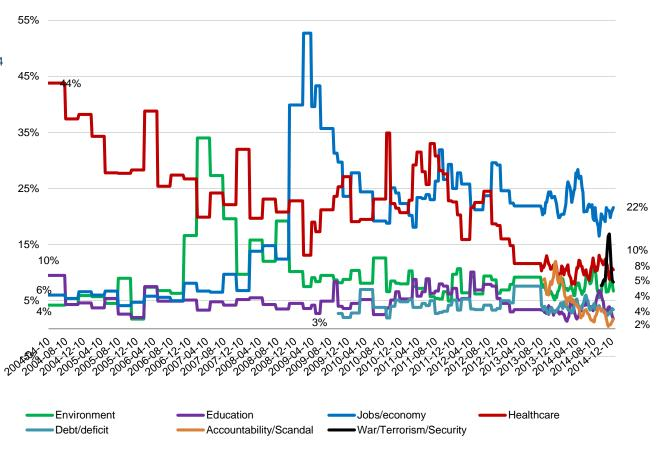
Weekly Tracking – First Ranked Choice (Four week rolling average ending January 2nd, 2015, n=836)

National Issue

(n) NANOS

Question: What is your most important NATIONAL issue of concern?

Contact: Nik Nanos Ottawa: (613) 234-4666 x 237 Washington DC: (202) 697-9924 nnanos@nanosresearch.com Weekly Tracking (Four week rolling average ending January 2nd, 2015, n=1,000)



Federal Party Accessible Voters

Nanos Weekly Tracking





A proven track record of accuracy

Consider Conservative (7) NANOS

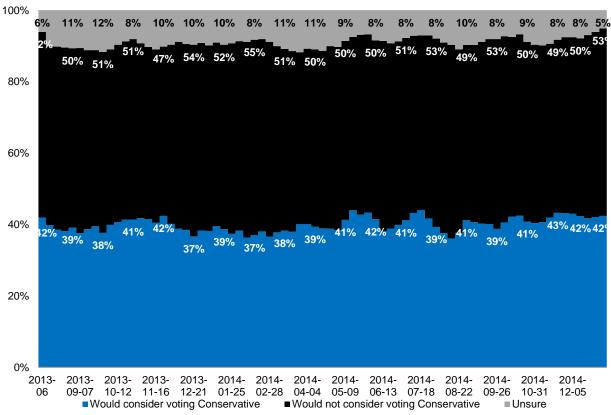
Question: For each of the following federal political parties, please tell me if you would consider or not consider voting for it. [RANDOMIZE] Conservative Party

Contact: Nik Nanos

Ottawa: (613) 234-4666 x 237 Washington DC: (202) 697-9924 nnanos@nanosresearch.com



National – Weekly Tracking (Four week rolling average ending January 2nd, 2015, n=1,000)



Consider NDP

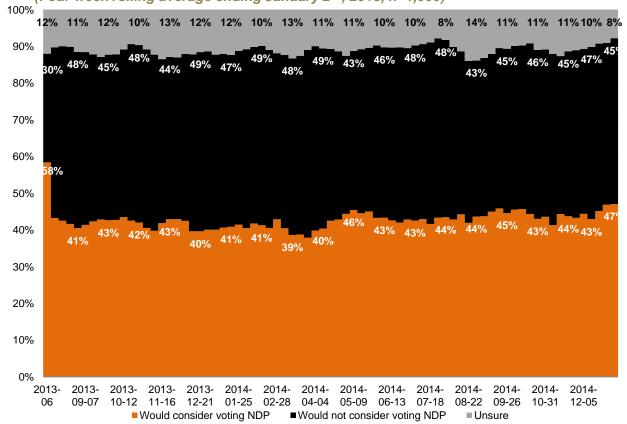
Question: For each of the following federal political parties, please tell me if you would consider or not consider voting for it. [RANDOMIZE] NDP

Contact: Nik Nanos

Ottawa: (613) 234-4666 x 237 Washington DC: (202) 697-9924 nnanos@nanosresearch.com



National – Weekly Tracking (Four week rolling average ending January 2nd, 2015, n=1,000)



Consider Liberal

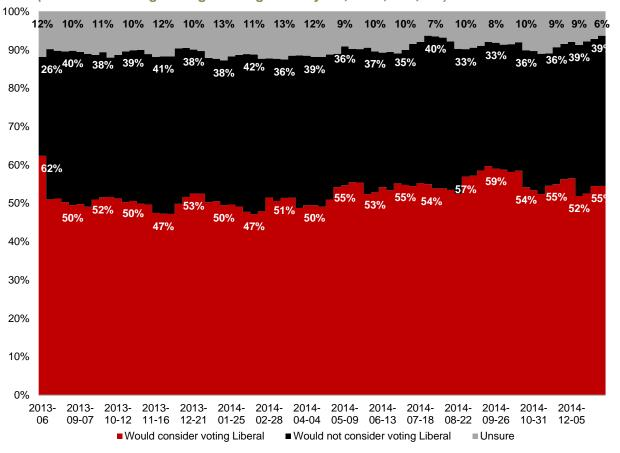
Question: For each of the following federal political parties, please tell me if you would consider or not consider voting for it. [RANDOMIZE] Liberal Party

Contact: Nik Nanos

Ottawa: (613) 234-4666 x 237 Washington DC: (202) 697-9924 nnanos@nanosresearch.com



National – Weekly Tracking (Four week rolling average ending January 2nd, 2015, n=1,000)



) NANOS

Consider Bloc

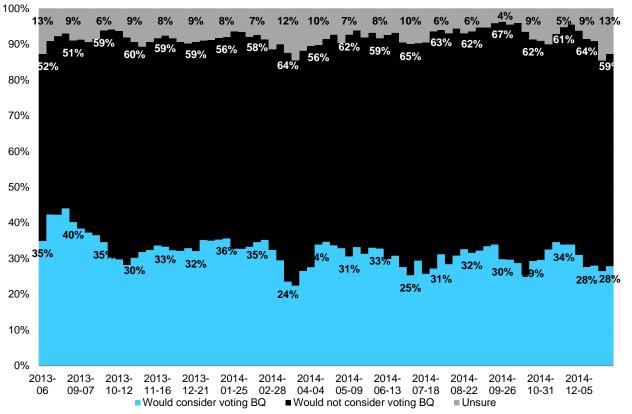
Question: For each of the following federal political parties, please tell me if you would consider or not consider voting for it. [RANDOMIZE] Bloc Québécois

Contact: Nik Nanos

Ottawa: (613) 234-4666 x 237 Washington DC: (202) 697-9924 nnanos@nanosresearch.com



Quebec only – Weekly Tracking Four week rolling average ending January 2nd, 2015, n=248)



Consider Green

(n) NANOS

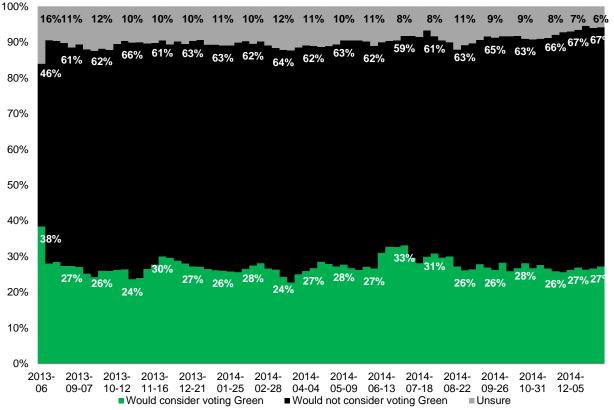
Question: For each of the following federal political parties, please tell me if you would consider or not consider voting for it. [RANDOMIZE] Green Party

Contact: Nik Nanos

Ottawa: (613) 234-4666 x 237 Washington DC: (202) 697-9924 nnanos@nanosresearch.com

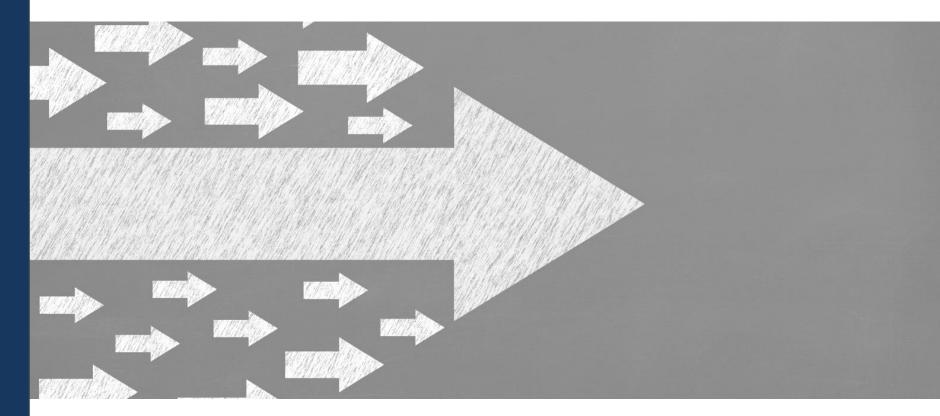


National – Weekly Tracking (Four week rolling average ending January 2nd, 2015, n=1,000)



Tracking on the Federal Political Leaders

Nanos Weekly Tracking






Winning solutions for decision-makers

Prime Minister

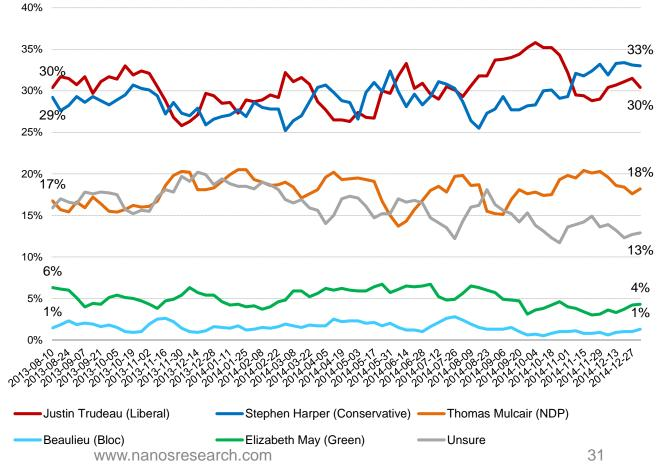
Question: Of the current federal political party leaders, could you please rank your top two current local preferences for Prime Minister? [ROTATE PARTY LEADERS]

Contact: Nik Nanos

Ottawa: (613) 234-4666 x 237 Washington DC: (202) 697-9924 nnanos@nanosresearch.com



National – Weekly Tracking – First Ranked Choice (Four week rolling average ending January 2nd, 2015, n=1,000)




NANOS

Harper

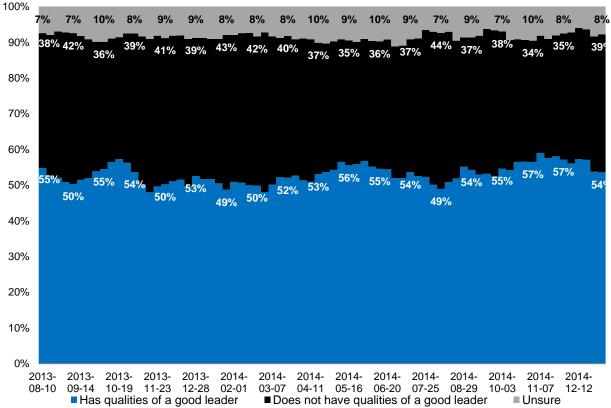
Question: For each of the following federal political party leaders, do you think they have or do not have the qualities to be a good political leader? [RANDOMIZE] Stephen Harper

Contact: Nik Nanos

Ottawa: (613) 234-4666 x 237 Washington DC: (202) 697-9924 nnanos@nanosresearch.com



National – Weekly Tracking (Four week rolling average ending January 2nd, 2015, n=1,000)



Mulcair

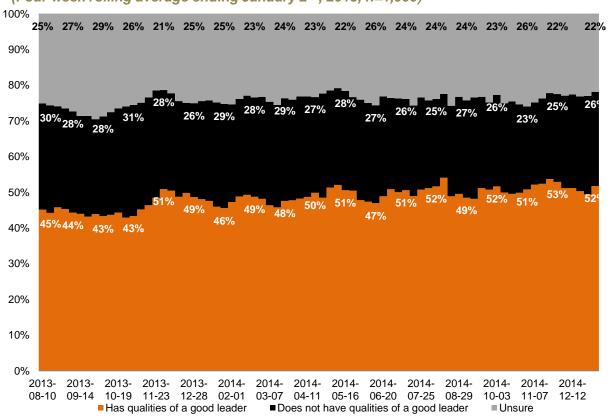
Question: For each of the following federal political party leaders, do you think they have or do not have the qualities to be a good political leader? [RANDOMIZE] Thomas Mulcair

Contact: Nik Nanos

Ottawa: (613) 234-4666 x 237 Washington DC: (202) 697-9924 nnanos@nanosresearch.com



National – Weekly Tracking (Four week rolling average ending January 2nd, 2015, n=1,000)




Trudeau

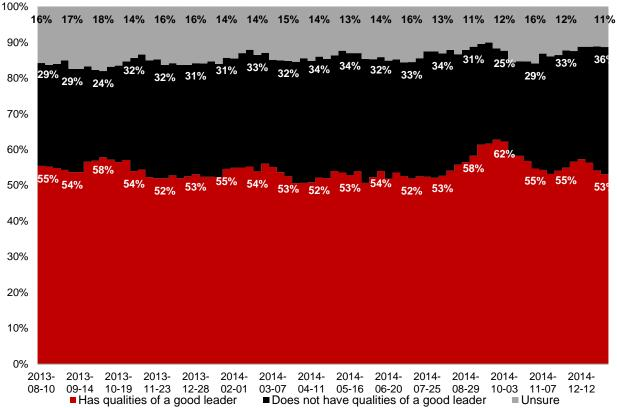
Question: For each of the following federal political party leaders, do you think they have or do not have the qualities to be a good political leader? [RANDOMIZE] Justin Trudeau

Contact: Nik Nanos

Ottawa: (613) 234-4666 x 237 Washington DC: (202) 697-9924 nnanos@nanosresearch.com



National – Weekly Tracking (Four week rolling average ending January 2nd, 2015, n=1,000)




Beaulieu

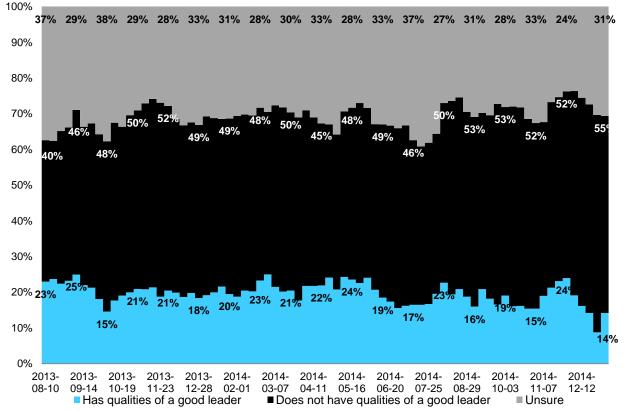
Question: For each of the following federal political party leaders, do you think they have or do not have the qualities to be a good political leader? [RANDOMIZE] Mario Beaulieu

Contact: Nik Nanos

Ottawa: (613) 234-4666 x 237 Washington DC: (202) 697-9924 nnanos@nanosresearch.com



Quebec only – Weekly Tracking (Four week rolling average ending January 2nd, 2015, n=248)




May

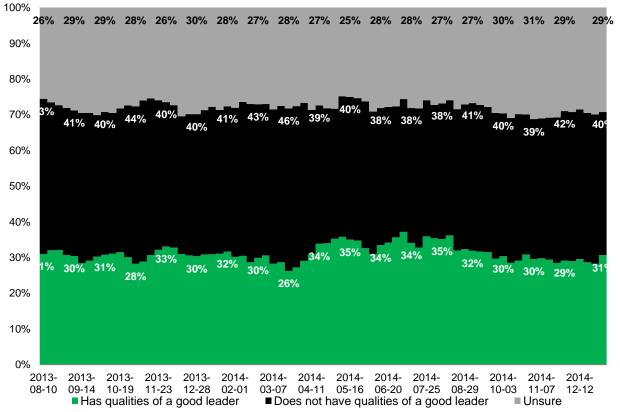
Question: For each of the following federal political party leaders, do you think they have or do not have the qualities to be a good political leader? [RANDOMIZE] Elizabeth May

Contact: Nik Nanos

Ottawa: (613) 234-4666 x 237 Washington DC: (202) 697-9924 nnanos@nanosresearch.com



National – Weekly Tracking (Four week rolling average ending January 2nd, 2015, n=1,000)





Methodology

www.nanos.co

Survey Methodology

The Weekly Nanos Party Power Index Tracking is produced by the Nanos Research Corporation, headquartered in Canada, which operates in Canada and the United States. The data is based on random telephone interviews with 1,000 Canadians (land- and cell-lines), using a four week rolling average of 250 respondents each week, 18 years of age and over. The random sample of 1,000 respondents may be weighted by age and gender using the latest census information for Canada. The interviews are compiled into a four week rolling average of 1,000 interviews, where each week the oldest group of 250 interviews is dropped and a new group of 250 interviews is added. The views of 1,000 respondents are compiled into a diffusion brand index for each party that goes from 0 to 100, where 0 means that the party has no brand strength and 100 means it has maximum brand strength. A score above 50 is an indication of brand strength for the party and its leader at this time.

The current report is based on a four week rolling average of Canadian opinion ending January 2nd, 2015.

A random telephone survey of 1,000 Canadians is accurate 3.1 percentage points, plus or minus, 19 times out of 20.

About Nanos

Nanos is one of North America's most trusted research and strategy organizations. Our team of professionals is regularly called upon by senior executives to deliver superior intelligence and market advantage whether it be helping to chart a path forward, managing a reputation or brand risk or understanding the trends that drive success. Services range from traditional telephone surveys, through to elite in-depth interviews, online research and focus groups. Nanos clients range from Fortune 500 companies through to leading advocacy groups interested in understanding and shaping the public landscape. Whether it is understanding your brand or reputation, customer needs and satisfaction, engaging employees or testing new ads or products, Nanos provides insight you can trust.



View our brochure

Nik Nanos FMRIA

Chairman, Nanos Research Group Ottawa (613) 234-4666 ext. 237 Washington DC (202) 697-9924 nnanos@nanosresearch.com