Weekly Nanos Party Power Index Tracking

Nanos Weekly Tracking, ending October 11, 2013 (released October 16, 2013)





Ideas powered by world-class data

Weekly Nanos Party Power Index

Analysis – Pre-Speech from the Throne (Period ending October 11th released October 16th)

With the Conservatives having faced political turbulence this summer with controversies related to the Senate, the Speech from the Throne represents an opportunity for the Harper government to try to reset and refocus the political discourse.

The latest weekly tracking on the Nanos Party Power Index for federal parties completed on October 11, 2013, by Nanos Research, suggests that the Liberal Party Power Index Score currently tracks stronger than the other parties (59) but that the Conservative Power Index is incrementally moving up (53). A score above 50 on the diffusion index suggests a net positive draw for a political party. The NDP Party Power Index Score stands at 47 points followed by the Green Party at 33 points and the BQ (Quebec only) at 26 points.

In the lead up to the Speech from the Throne, which is expected to include pro-consumer measures, the Power Index for the Conservatives is trending up among Canadians under 30 years of age, up from a score of 48 to 55 for the Conservatives over the past two weeks.

In the wake of the recent provincial election in Nova Scotia, the Party Power Index Score for the Federal NDP in Atlantic Canada has slid over the past two weeks (from 56 to 51 points).

BQ accessible voters in Quebec continues to be at an eight week low.

On the leadership front, Justin Trudeau and Stephen Harper remain in a tight race in terms of who Canadians think would make the best Prime Minister.

www.nanosresearch.com

About the Index

Weekly Nanos Party Power Index

Since voters are not actually able to make a choice between elections, it is interesting to think about party strength and support more broadly. The Nanos Party Power Index fills this need by incorporating more information than just current vote preference.

The Nanos Party Power Index is a weekly composite measurement of federal party brands based on four questions about the federal parties and their leadership. The questions include:

- a ballot question that captures the 1st and 2nd vote preferences;
- a measure of whether the respondent would consider voting for the party;
- the 1st and 2nd preferences for Prime Minister of the current federal leaders; and,
- whether the respondent believes each current leader has the quality to be a good leader.

The views of 1,000 respondents are compiled into a diffusion brand index for each party that goes from 0 to 100, where 0 means that the party has no brand strength and 100 means it has maximum brand strength. A score above 50 is an indication of brand strength for the party and its leader at this time.

The important factors in this weekly tracking include the direction of the brand strength or weakness and also the brand strength of one federal party relative to another.

The Nanos Party Power Index Tracking for Canada is based on a composite of the following public opinion measures: the national ballot, which party individuals would consider voting for, the top two choices for Prime Minister, and whether each party leader has good leadership qualities.

Contact: Nik Nanos

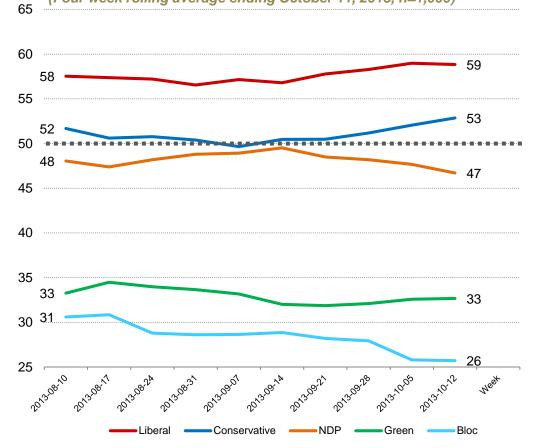
Ottawa: (613) 234-4666 x 237 Washington DC: (202) 697-9924 nnanos@nanosresearch.com



Download our app to get the latest Nanos Numbers streamed to your iPhone.



Canada Weekly Index Tracking Scores (Four week rolling average ending October 11, 2013, n=1,000)



Party Power Index Tracking by Region

Nanos Weekly Tracking





Expert Counsel to CEOs and thought leaders

The Nanos Party Power Index Tracking for BC is based on a composite of the following public opinion measures: the national ballot, which party individuals would consider voting for, the top two choices for Prime Minister, and whether each party leader has good leadership qualities. There are wider margins of accuracy for regional subsamples.

Contact: Nik Nanos

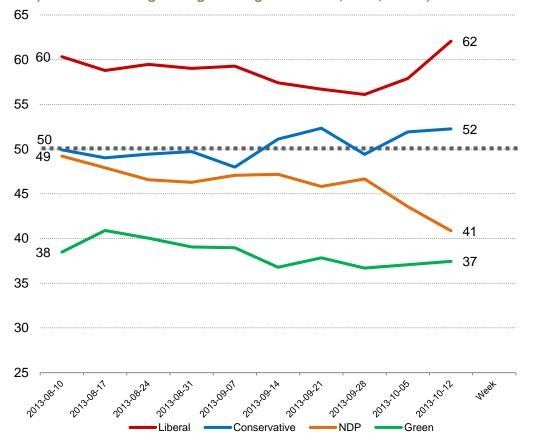
Ottawa: (613) 234-4666 x 237 Washington DC: (202) 697-9924 nnanos@nanosresearch.com



Download our app to get the latest Nanos Numbers streamed to your iPhone.



British Columbia Weekly Index Tracking Scores (Four week rolling average ending October 11, 2013, n=152)



The Nanos Party Power Index Tracking for the Prairies is based on a composite of the following public opinion measures: the national ballot, which party individuals would consider voting for, the top two choices for Prime Minister, and whether each party leader has good leadership qualities. There are wider margins of accuracy for regional subsamples.

Contact: Nik Nanos

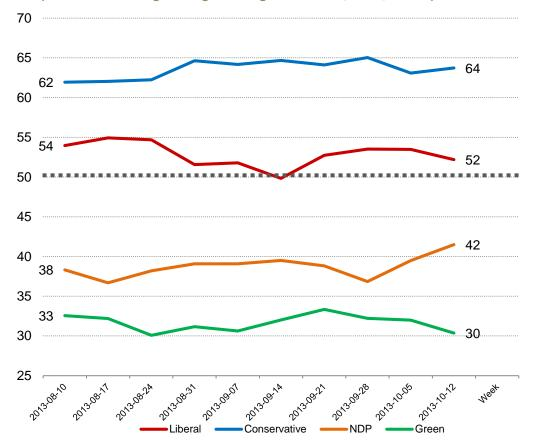
Ottawa: (613) 234-4666 x 237 Washington DC: (202) 697-9924 nnanos@nanosresearch.com



Download our app to get the latest Nanos Numbers streamed to your iPhone.



Prairies Weekly Index Tracking Scores (Four week rolling average ending October 11, 2013, n=200)



The Nanos Party Power Index Tracking for Ontario is based on a composite of the following public opinion measures: the national ballot, which party individuals would consider voting for, the top two choices for Prime Minister, and whether each party leader has good leadership qualities. There are wider margins of accuracy for regional subsamples.

Contact: Nik Nanos

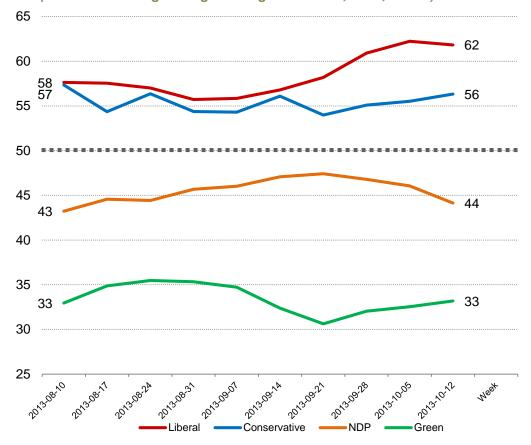
Ottawa: (613) 234-4666 x 237 Washington DC: (202) 697-9924 nnanos@nanosresearch.com



Download our app to get the latest Nanos Numbers streamed to your iPhone.



Ontario Weekly Index Tracking Scores (Four week rolling average ending October 11, 2013, n=300)



The Nanos Party Power Index Tracking for Quebec is based on a composite of the following public opinion measures: the national ballot, which party individuals would consider voting for, the top two choices for Prime Minister, and whether each party leader has good leadership qualities. There are wider margins of accuracy for regional subsamples.

Contact: Nik Nanos

Ottawa: (613) 234-4666 x 237 Washington DC: (202) 697-9924 nnanos@nanosresearch.com

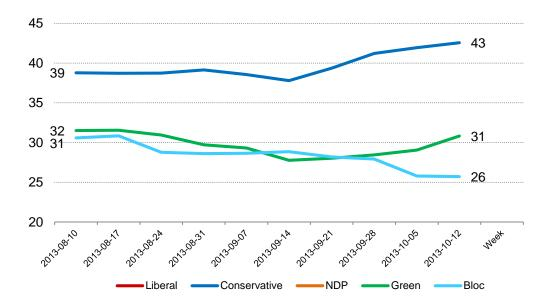


Download our app to get the latest Nanos Numbers streamed to your iPhone.









NANOS

The Nanos Party Power Index Tracking for the Atlantic is based on a composite of the following public opinion measures: the national ballot, which party individuals would consider voting for, the top two choices for Prime Minister, and whether each party leader has good leadership qualities. There are wider margins of accuracy for regional subsamples.

Contact: Nik Nanos

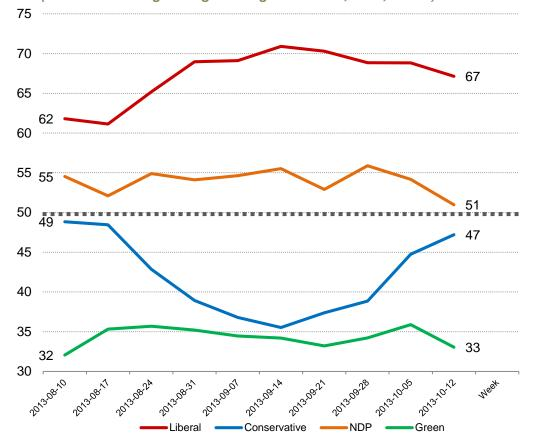
Ottawa: (613) 234-4666 x 237 Washington DC: (202) 697-9924 nnanos@nanosresearch.com



Download our app to get the latest Nanos Numbers streamed to your iPhone.

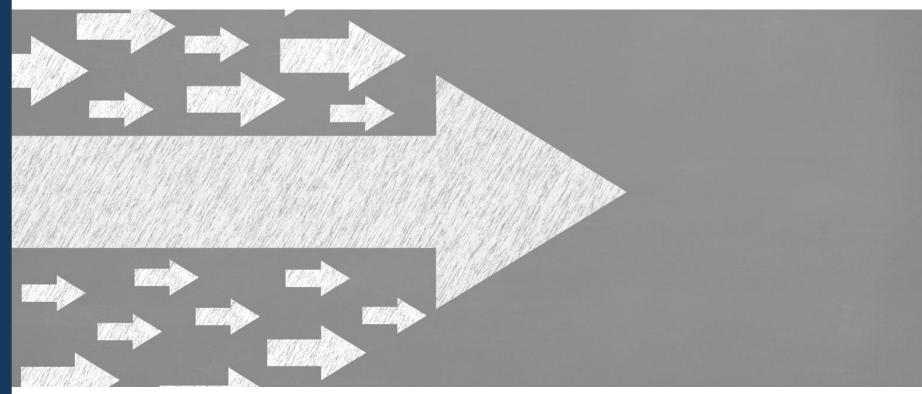


Atlantic Weekly Index Tracking Scores (Four week rolling average ending October 11, 2013, n=100)



Party Power Index Tracking by Age

Nanos Weekly Tracking





The Nanos Party Power Index Tracking for the 18 to 29 age group is based on a composite of the following public opinion measures: the national ballot, which party individuals would consider voting for, the top two choices for Prime Minister, and whether each party leader has good leadership qualities. There are wider margins of accuracy for age subsamples.

Contact: Nik Nanos

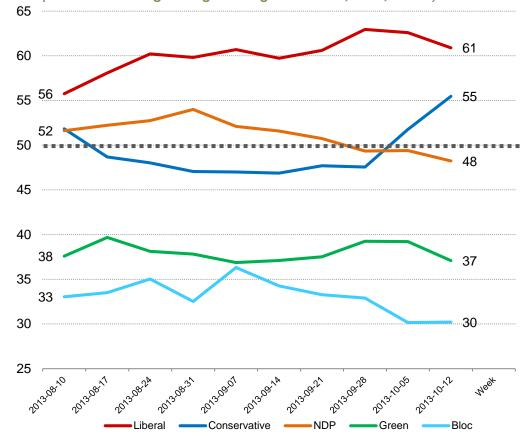
Ottawa: (613) 234-4666 x 237 Washington DC: (202) 697-9924 nnanos@nanosresearch.com



Download our app to get the latest Nanos Numbers streamed to your iPhone.



18 to 29 Weekly Index Tracking Scores (Four week rolling average ending October 11, 2013, n=205)



The Nanos Party Power Index Tracking for the 30 to 39 age group is based on a composite of the following public opinion measures: the national ballot, which party individuals would consider voting for, the top two choices for Prime Minister, and whether each party leader has good leadership qualities. There are wider margins of accuracy for age subsamples.

Contact: Nik Nanos

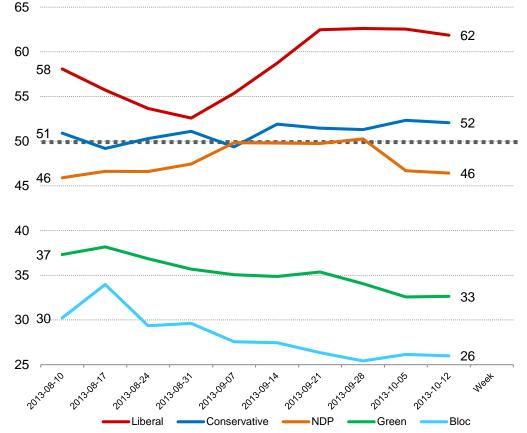
Ottawa: (613) 234-4666 x 237 Washington DC: (202) 697-9924 nnanos@nanosresearch.com



Download our app to get the latest Nanos Numbers streamed to your iPhone.



30 to 39 Weekly Index Tracking Scores (Four week rolling average ending October 11, 2013, n=169)



The Nanos Party Power Index Tracking for the 40 to 49 age group is based on a composite of the following public opinion measures: the national ballot, which party individuals would consider voting for, the top two choices for PM, and whether each party leader has good leadership qualities. There are wider margins of accuracy for age subsamples.

Contact: Nik Nanos

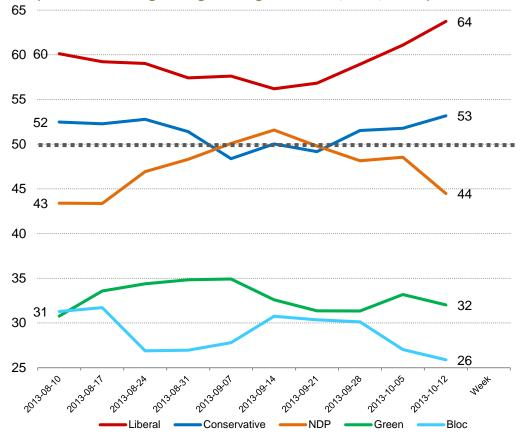
Ottawa: (613) 234-4666 x 237 Washington DC: (202) 697-9924 nnanos@nanosresearch.com



Download our app to get the latest Nanos Numbers streamed to your iPhone.



40 to 49 Weekly Index Tracking Scores (Four week rolling average ending October 11, 2013, n=208)



The Nanos Party Power Index Tracking for the 50 to 59 age group is based on a composite of the following public opinion measures: the national ballot, which party individuals would consider voting for, the top two choices for Prime Minister, and whether each party leader has good leadership qualities. There are wider margins of accuracy for age subsamples.

Contact: Nik Nanos

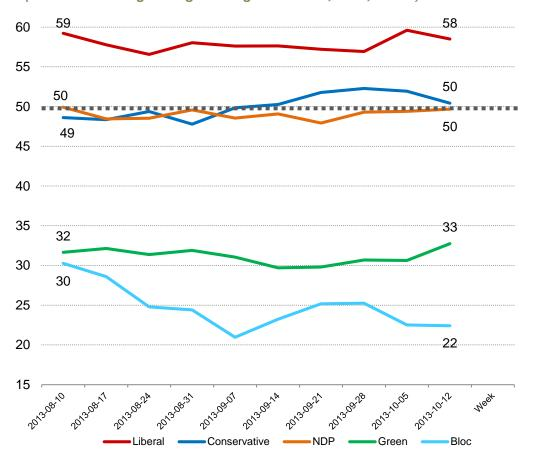
Ottawa: (613) 234-4666 x 237 Washington DC: (202) 697-9924 nnanos@nanosresearch.com



Download our app to get the latest Nanos Numbers streamed to your iPhone.



50 to 59 Weekly Index Tracking Scores (Four week rolling average ending October 11, 2013, n=178)



The Nanos Party Power Index Tracking for the 60 plus age group is based on a composite of the following public opinion measures: the national ballot, which party individuals would consider voting for, the top two choices for Prime Minister, and whether each party leader has good leadership qualities. There are wider margins of accuracy for age subsamples.

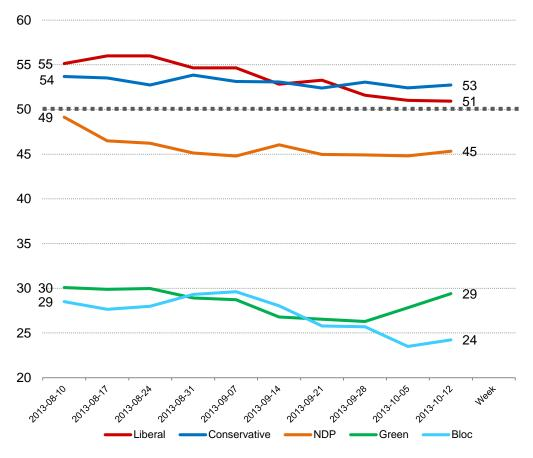
Contact: Nik Nanos

Ottawa: (613) 234-4666 x 237 Washington DC: (202) 697-9924 nnanos@nanosresearch.com

Download our app to get the latest Nanos Numbers streamed to your iPhone.



60 plus Weekly Index Tracking Scores (Four week rolling average ending October 11, 2013, n=239)



Party Power Index Tracking by Gender

Nanos Weekly Tracking





The Nanos Party Power Index Tracking for males is based on a composite of the following public opinion measures: the national ballot, which party individuals would consider voting for, the top two choices for Prime Minister, and whether each party leader has good leadership qualities. There are wider margins of accuracy for gender subsamples.

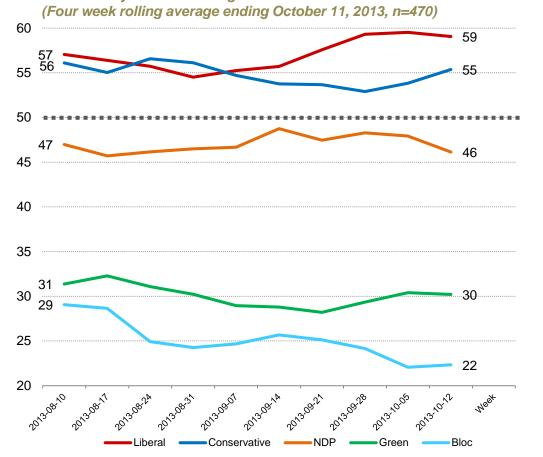
Contact: Nik Nanos

Ottawa: (613) 234-4666 x 237 Washington DC: (202) 697-9924 nnanos@nanosresearch.com



Download our app to get the latest Nanos Numbers streamed to your iPhone.





Male Weekly Index Tracking Scores

NANOS

The Nanos Party Power Index Tracking for females is based on a composite of the following public opinion measures: the national ballot, which party individuals would consider voting for, the top two choices for Prime Minister, and whether each party leader has good leadership qualities. There are wider margins of accuracy for gender subsamples.

Contact: Nik Nanos

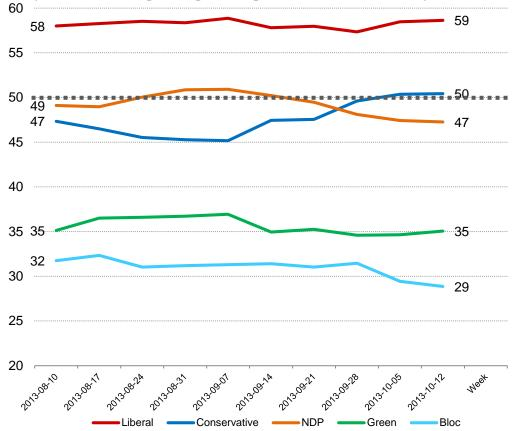
Ottawa: (613) 234-4666 x 237 Washington DC: (202) 697-9924 nnanos@nanosresearch.com



Download our app to get the latest Nanos Numbers streamed to your iPhone.



Female Weekly Index Tracking Scores (Four week rolling average ending October 11, 2013, n=530)



Federal Party Accessible Voters

Nanos Weekly Tracking





A proven track record of accuracy

National Ballot

Question: For those parties you would consider voting for federally, could you please rank your top two current local preferences?

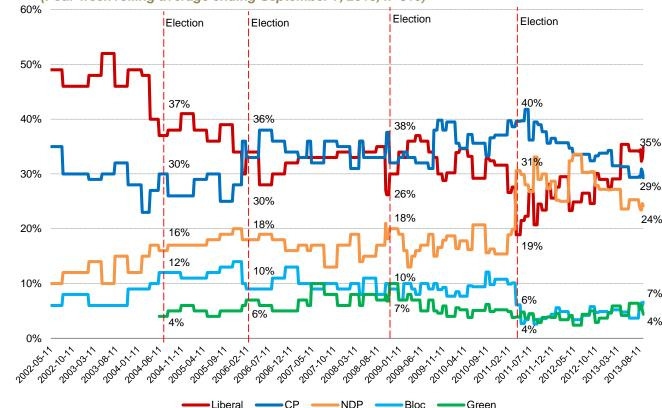
Contact: Nik Nanos

Ottawa: (613) 234-4666 x 237 Washington DC: (202) 697-9924 nnanos@nanosresearch.com

Download our app to get the latest Nanos Numbers streamed to your iPhone.



Weekly Tracking – First Ranked Choice (Four week rolling average ending September 7, 2013, n=815)



MASTER ONLY – NOT TO BE RELEASED PLEASE UPDATE DATA EVERY WEEK

National Issue

(n) NANOS

Question: What is your most important NATIONAL issue of concern?

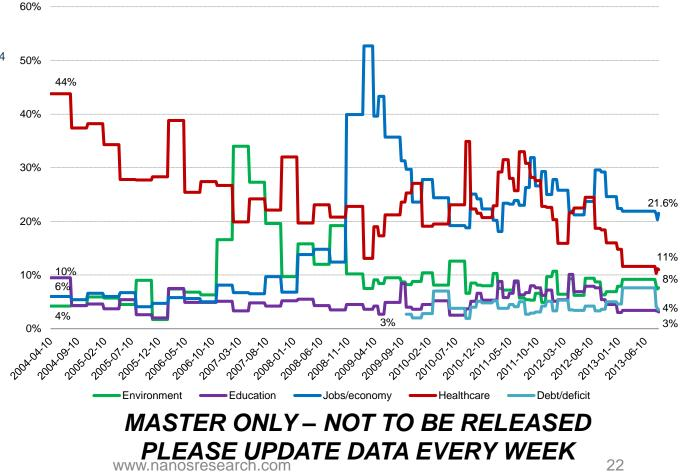
Contact: Nik Nanos

Ottawa: (613) 234-4666 x 237 Washington DC: (202) 697-9924 nnanos@nanosresearch.com



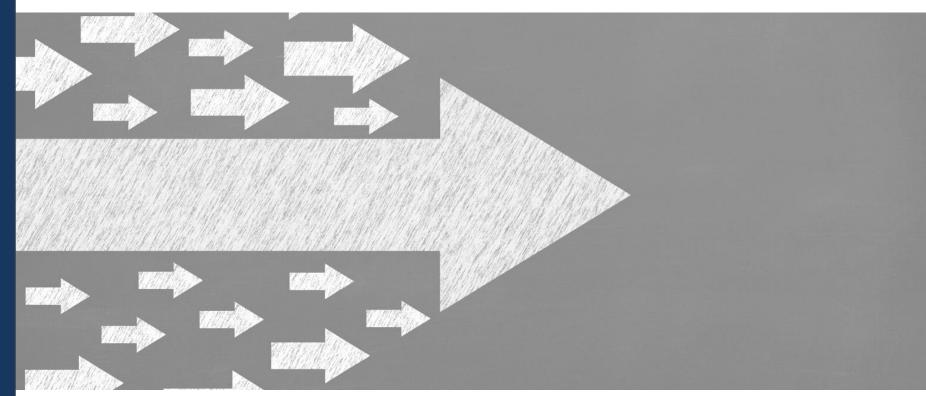
Download our app to get the latest Nanos Numbers streamed to your iPhone.

Weekly Tracking (Four week rolling average ending August 24th, 2013, n=1,000)



National Political Tracking Numbers

Nanos Weekly Tracking





A proven track record of accuracy

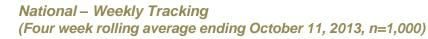
Consider Conservative (7) NANOS

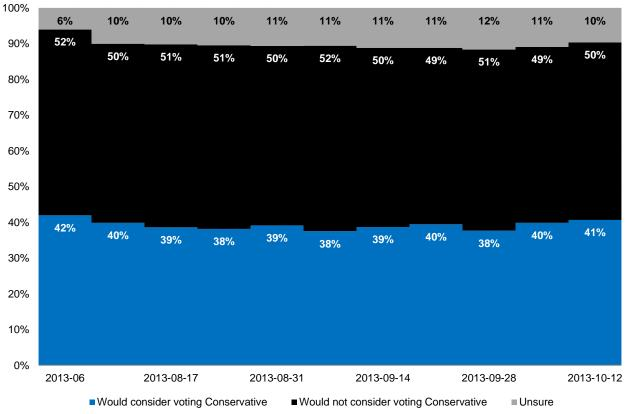
Question: For each of the following federal political parties, please tell me if you would consider or not consider voting for it. [RANDOMIZE] Conservative Party

Contact: Nik Nanos

Ottawa: (613) 234-4666 x 237 Washington DC: (202) 697-9924 nnanos@nanosresearch.com

Download our app to get the latest Nanos Numbers streamed to your iPhone.



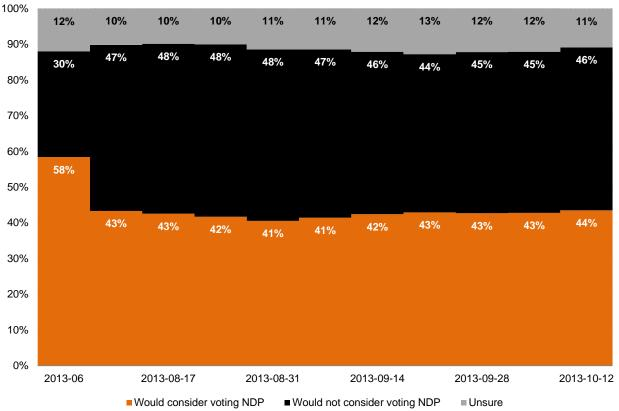


Consider NDP

Question: For each of the following federal political parties, please tell me if you would consider or not consider voting for it. [RANDOMIZE] NDP

Contact: Nik Nanos Ottawa: (613) 234-4666 x 237 Washington DC: (202) 697-9924 nnanos@nanosresearch.com

Download our app to get the latest Nanos Numbers streamed to your iPhone. National – Weekly Tracking (Four week rolling average ending October 11, 2013, n=1,000)



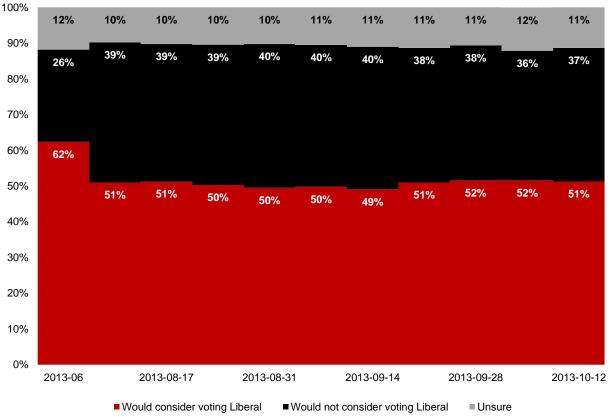
Consider Liberal

(n) NANOS

Question: For each of the following federal political parties, please tell me if you would consider or not consider voting for it. [RANDOMIZE] Liberal Party

Contact: Nik Nanos Ottawa: (613) 234-4666 x 237 Washington DC: (202) 697-9924 nnanos@nanosresearch.com

Download our app to get the latest Nanos Numbers streamed to your iPhone. National – Weekly Tracking (Four week rolling average ending October 11, 2013, n=1,000)



www.nanosresearch.com

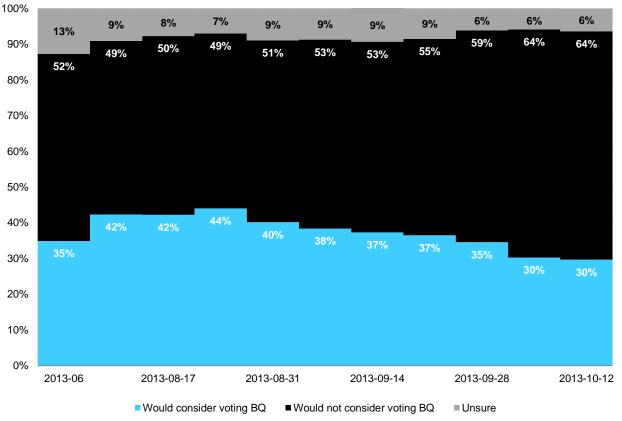
Consider Bloc

Question: For each of the following federal political parties, please tell me if you would consider or not consider voting for it. [RANDOMIZE] Bloc Québécois

Contact: Nik Nanos Ottawa: (613) 234-4666 x 237 Washington DC: (202) 697-9924 nnanos@nanosresearch.com

Download our app to get the latest Nanos Numbers streamed to your iPhone.

Quebec only – Weekly Tracking (Four week rolling average ending October 11, 2013, n=248)



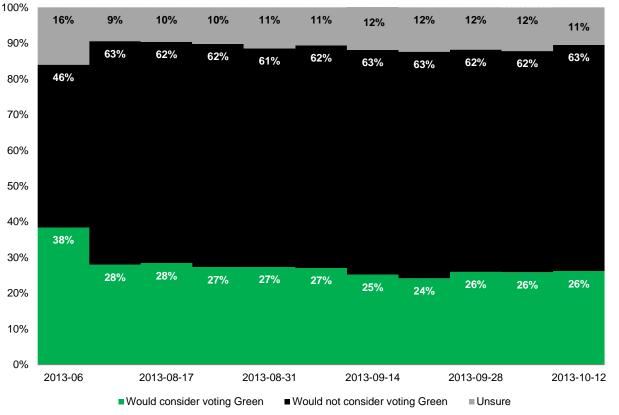
Consider Green

(n) NANOS

Question: For each of the following federal political parties, please tell me if you would consider or not consider voting for it. [RANDOMIZE] Green Party

Contact: Nik Nanos Ottawa: (613) 234-4666 x 237 Washington DC: (202) 697-9924 nnanos@nanosresearch.com

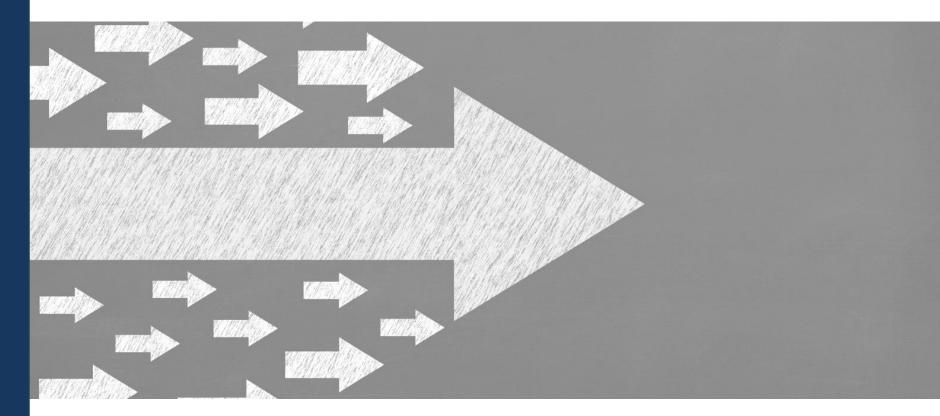
Download our app to get the latest Nanos Numbers streamed to your iPhone. National – Weekly Tracking (Four week rolling average ending October 11, 2013, n=1,000)



www.nanosresearch.com

Tracking on the Federal Political Leaders

Nanos Weekly Tracking





Winning solutions for decision-makers

Prime Minister

Question: Of the current federal political party leaders, could you please rank your top two current local preferences for Prime Minister? [ROTATE PARTY LEADERS]

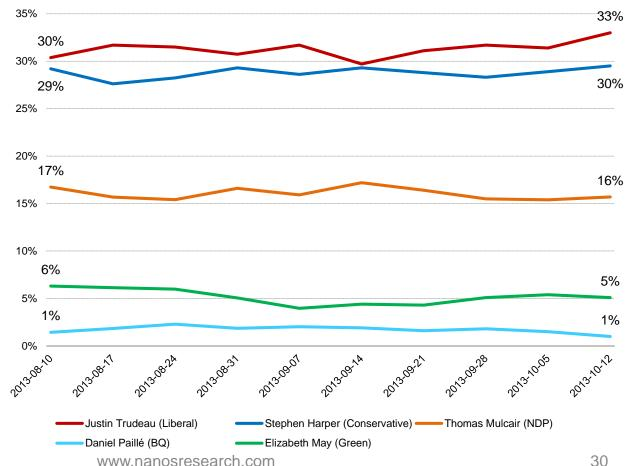
Contact: Nik Nanos

Ottawa: (613) 234-4666 x 237 Washington DC: (202) 697-9924 nnanos@nanosresearch.com

Download our app to get the latest Nanos Numbers streamed to your iPhone.



National – Weekly Tracking – First Ranked Choice (Four week rolling average ending October 11, 2013, n=1,000)



Harper

(n) NANOS

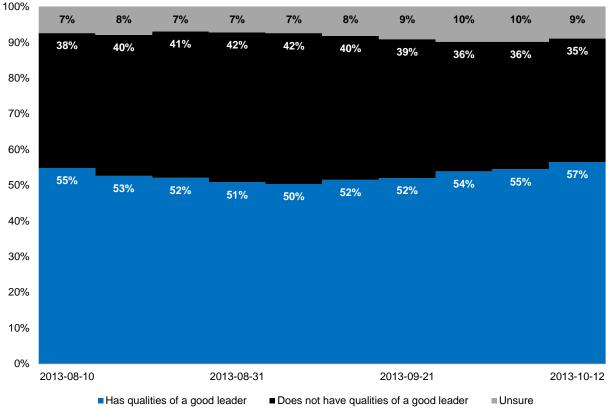
Question: For each of the following federal political party leaders, do you think they have or do not have the qualities to be a good political leader? [RANDOMIZE] Stephen Harper

Contact: Nik Nanos

Ottawa: (613) 234-4666 x 237 Washington DC: (202) 697-9924 nnanos@nanosresearch.com

Download our app to get the latest Nanos Numbers streamed to your iPhone.





Trudeau

n NANOS

Question: For each of the following federal political party leaders, do you think they have or do not have the qualities to be a good political leader? [RANDOMIZE] Justin Trudeau

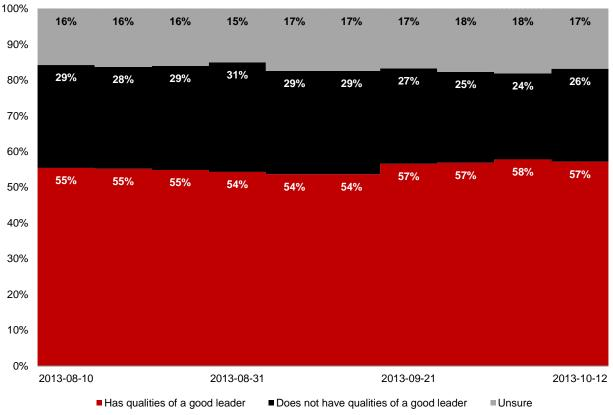
Contact: Nik Nanos

Ottawa: (613) 234-4666 x 237 Washington DC: (202) 697-9924 nnanos@nanosresearch.com



Download our app to get the latest Nanos Numbers streamed to your iPhone.

National – Weekly Tracking (Four week rolling average ending October 11, 2013, n=1,000)



Mulcair

Question: For each of the following federal political party leaders, do you think they have or do not have the qualities to be a good political leader? [RANDOMIZE] Thomas Mulcair

Contact: Nik Nanos

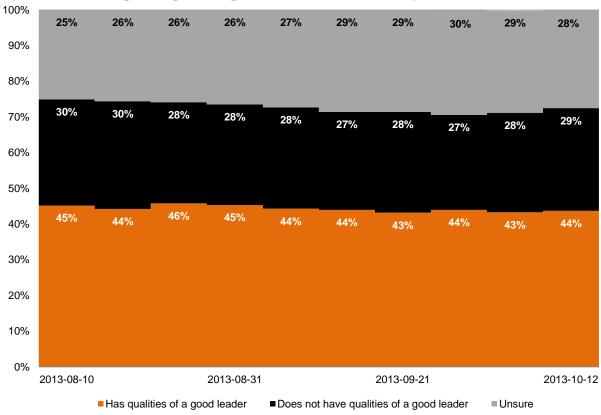
Ottawa: (613) 234-4666 x 237 Washington DC: (202) 697-9924 nnanos@nanosresearch.com



Download our app to get the latest Nanos Numbers streamed to your iPhone.



National – Weekly Tracking (Four week rolling average ending October 11, 2013, n=1,000)



Paillé

(D) NANOS

Question: For each of the following federal political party leaders, do you think they have or do not have the qualities to be a good political leader? [RANDOMIZE] Daniel Paillé

Contact: Nik Nanos

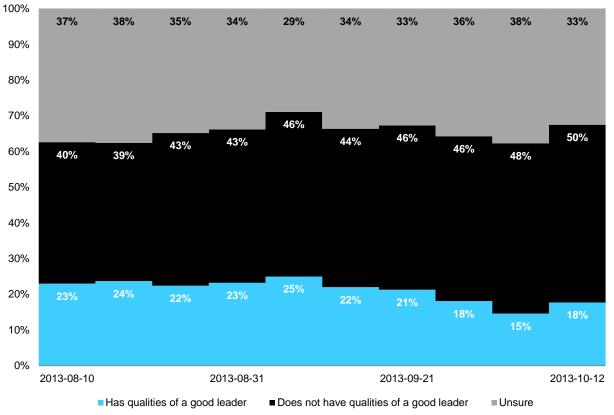
Ottawa: (613) 234-4666 x 237 Washington DC: (202) 697-9924 nnanos@nanosresearch.com



Download our app to get the latest Nanos Numbers streamed to your iPhone.



National – Weekly Tracking (Four week rolling average ending October 11, 2013, n=248)



May

n NANOS

Question: For each of the following federal political party leaders, do you think they have or do not have the qualities to be a good political leader? [RANDOMIZE] Elizabeth May

Contact: Nik Nanos

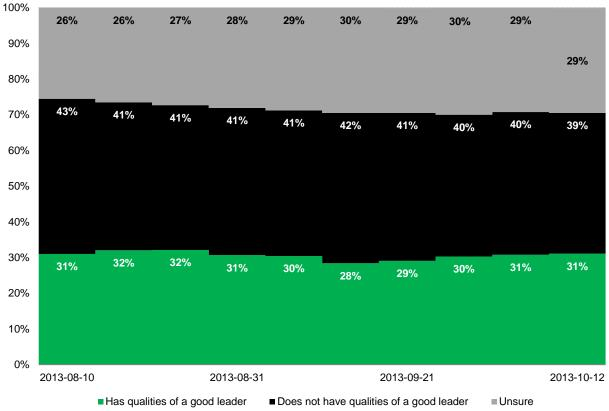
Ottawa: (613) 234-4666 x 237 Washington DC: (202) 697-9924 nnanos@nanosresearch.com



Download our app to get the latest Nanos Numbers streamed to your iPhone.



National – Weekly Tracking (Four week rolling average ending October 11, 2013, n=1,000)





Methodology

www.nanos.co

Survey Methodology

Download our app to get the latest Nanos Numbers streamed to your iPhone.



The Weekly Nanos Party Power Index Tracking is produced by the Nanos Research Corporation, headquartered in Canada, which operates in Canada and the United States. The data is based on random telephone interviews with 1,000 Canadians (land- and cell-lines), using a four week rolling average of 250 respondents each week, 18 years of age and over. The random sample of 1,000 respondents may be weighted using the latest census information for Canada. The interviews are compiled into a four week rolling average of 1,000 interviews, where each week the oldest group of 250 interviews is dropped and a new group of 250 interviews is added. The views of 1,000 respondents are compiled into a diffusion brand index for each party that goes from 0 to 100, where 0 means that the party has no brand strength and 100 means it has maximum brand strength. A score above 50 is an indication of brand strength for the party and its leader at this time.

The current report is based on a four week rolling average of Canadian opinion ending October 11, 2013.

A random telephone survey of 1,000 Canadians is accurate 3.1 percentage points, plus or minus, 19 times out of 20.

About Nanos

Nanos is one of North America's most trusted research and strategy organizations. Our team of professionals is regularly called upon by senior executives to deliver superior intelligence and market advantage whether it be helping to chart a path forward, managing a reputation or brand risk or understanding the trends that drive success. Services range from traditional telephone surveys, through to elite in-depth interviews, online research and focus groups. Nanos clients range from Fortune 500 companies through to leading advocacy groups interested in understanding and shaping the public landscape. Whether it is understanding your brand or reputation, customer needs and satisfaction, engaging employees or testing new ads or products, Nanos provides insight you can trust.



View our brochure

Nik Nanos FMRIA

Chairman, Nanos Research Group Ottawa (613) 234-4666 ext. 237 Washington DC (202) 697-9924 nnanos@nanosresearch.com